Estimation of Variabilities due to Stochastic Variation in Geometric Parameters in Microwave Applications

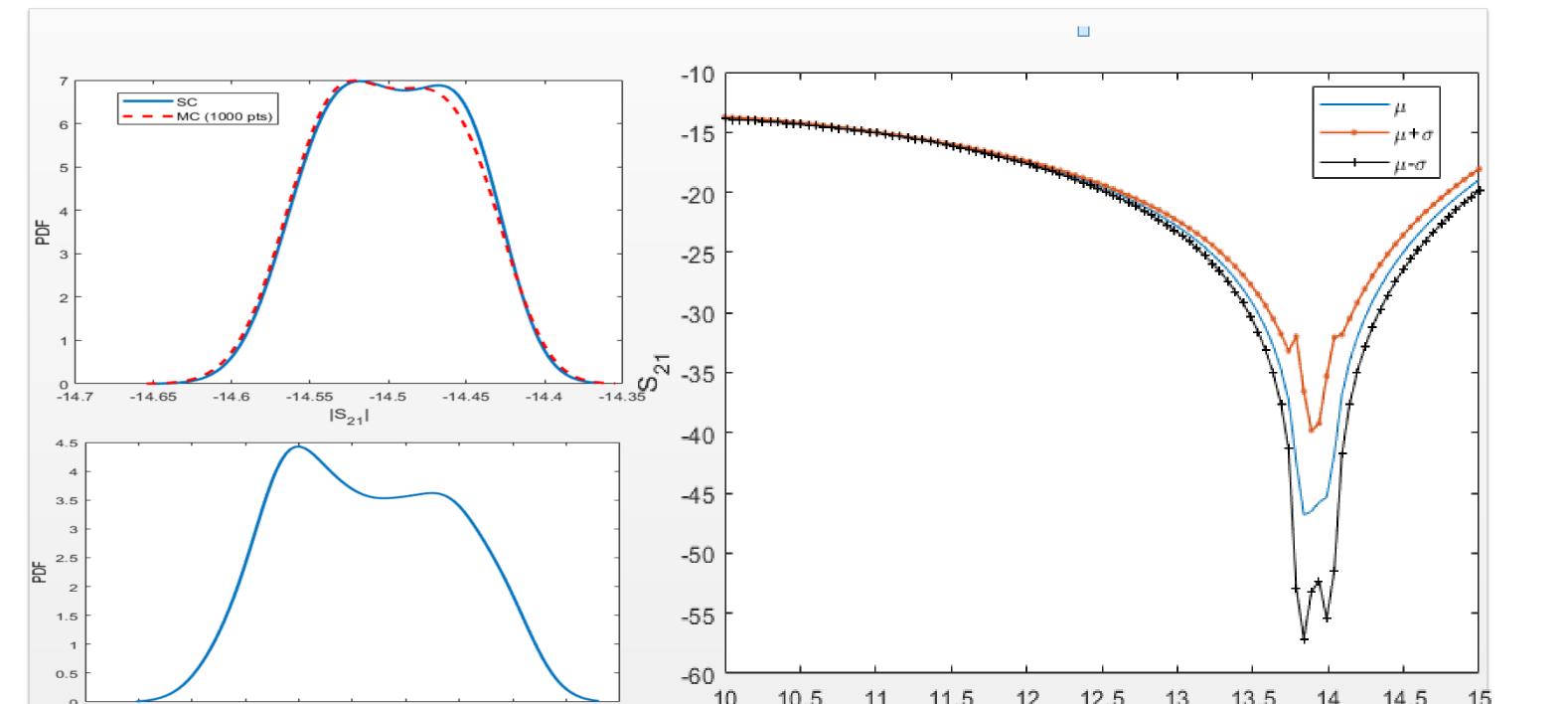
B. N. Abhijith¹, K. J. Vinoy¹

1. Microwave Laboratory, Department of ECE, Indian Institute of Science, Bangalore, India

INTRODUCTION: Predicting the stochastic behaviour of electromagnetic systems is important in microwave circuit in applications [1].

- Terahertz circuits
- Millimetre wave circuits
- Resonating structures
- Substrate integrated waveguides

Intrusive methods do not work well due to the remeshing requirements for geometrical alterations [2]. The stochastic collocation method is a good candidate for geometrical variation to predict the system stochastic behaviour.





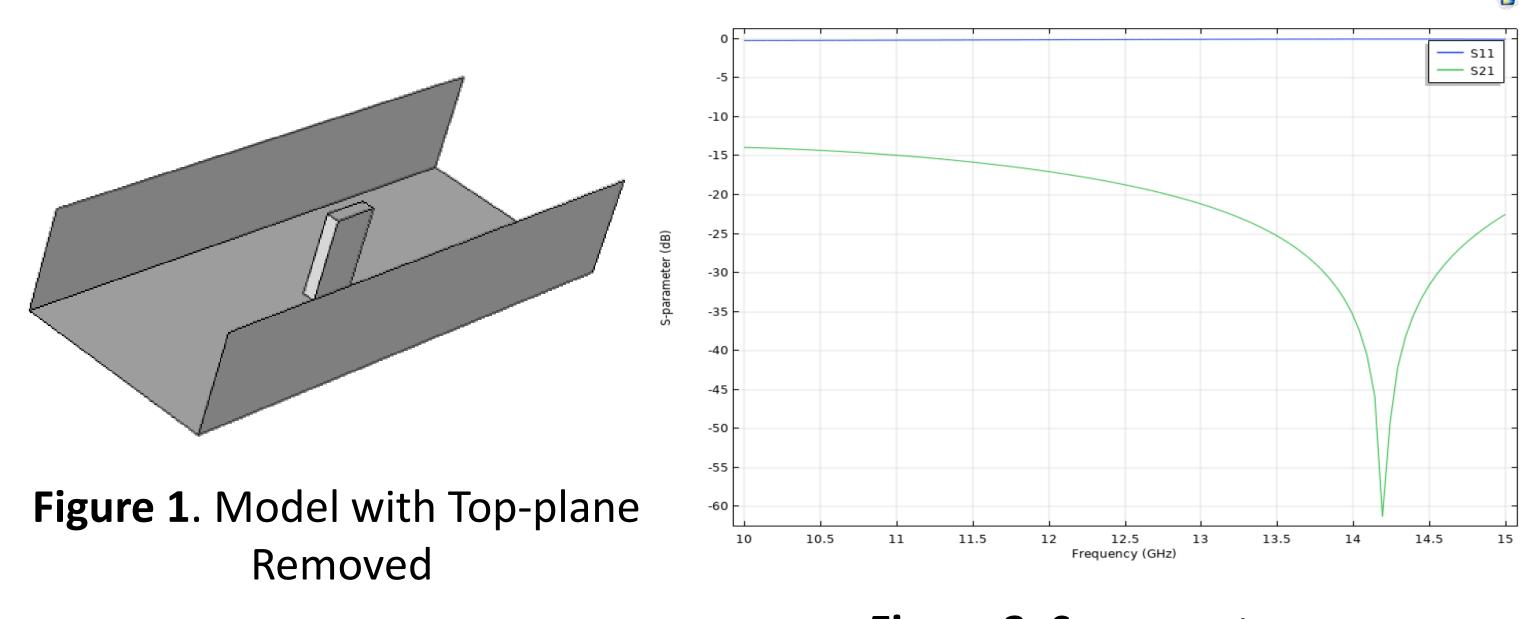


Figure 3. S-parameters

STOCHASTIC COLLOCATION: Stochastic collocation involves evaluating the problem at a few selected sample points and uses a polynomial interpolation or least square approach [3].

Frequency (GHz)

Fig 4: Uniform variation in geometry. (a) |S21| probability distribution (pdf) at 10.5 GHz. (b) Frequency sweep standard deviation (c) Resonance frequency pdf.

The height and width of the center post is varied stochastically. Two cases are considered. One for uniform distribution and the other for Gaussian distribution. The input distributions are as given in Table 1.

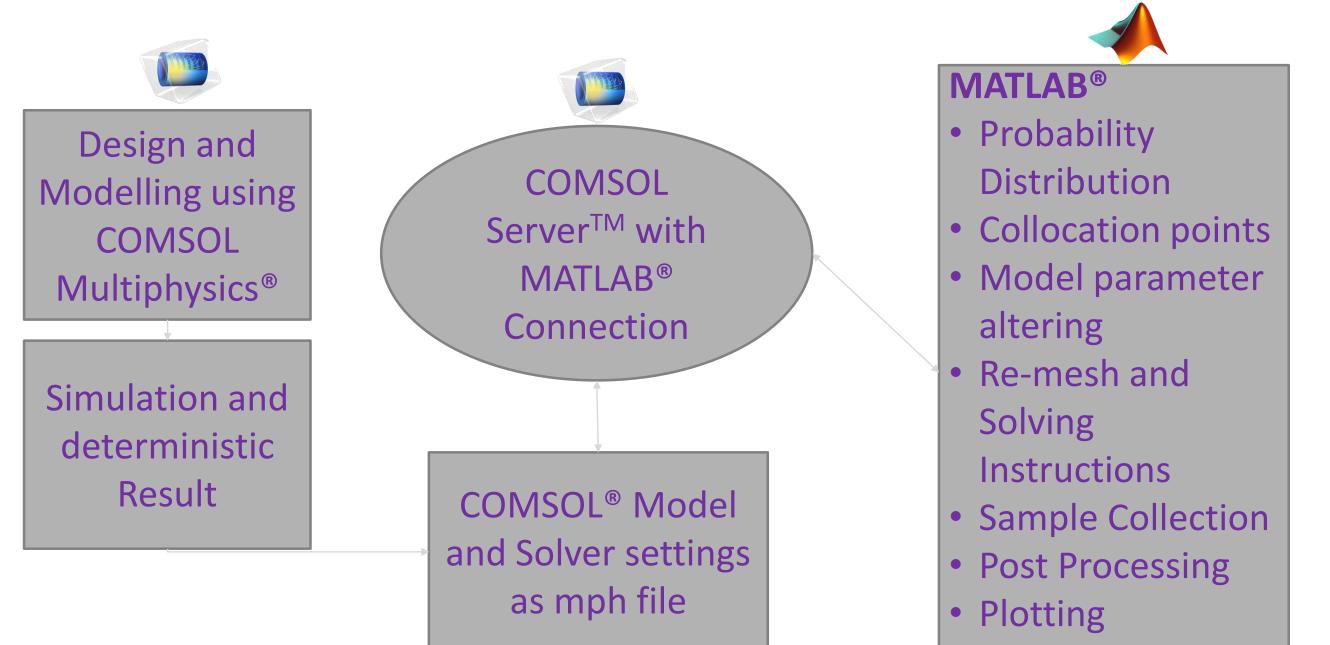
Variable	Mean	Uniform distribution	Gaussian Distribution
Width	1.016	U[0.816,1.216]	$\sigma = 0.05$
Height	7.619	U[7.319,7.919]	$\sigma = 0.07$

Table 1. Distribution of Different Parameters

Analysis is done as in the flow chart in Fig. 2. Single frequency result is compared with Monte Carlo for

$$P(\xi) = \sum_{j=1}^{n} P_j(\xi) \qquad P_j(\xi) = y_j \prod_{\substack{k=1, k\neq j}}^{n} \frac{\xi - \xi_k}{\xi_j - \xi_k}$$

where $\xi_1, \xi_2, \dots, \xi_k$ are the interpolation points, $p(\xi)$ is the polynomial approximation of the dependence of the system on the random variable and y_i is the system response at ith collocation point. The points are chosen based on quadrature rules by Wiener-Askey scheme.



verification.

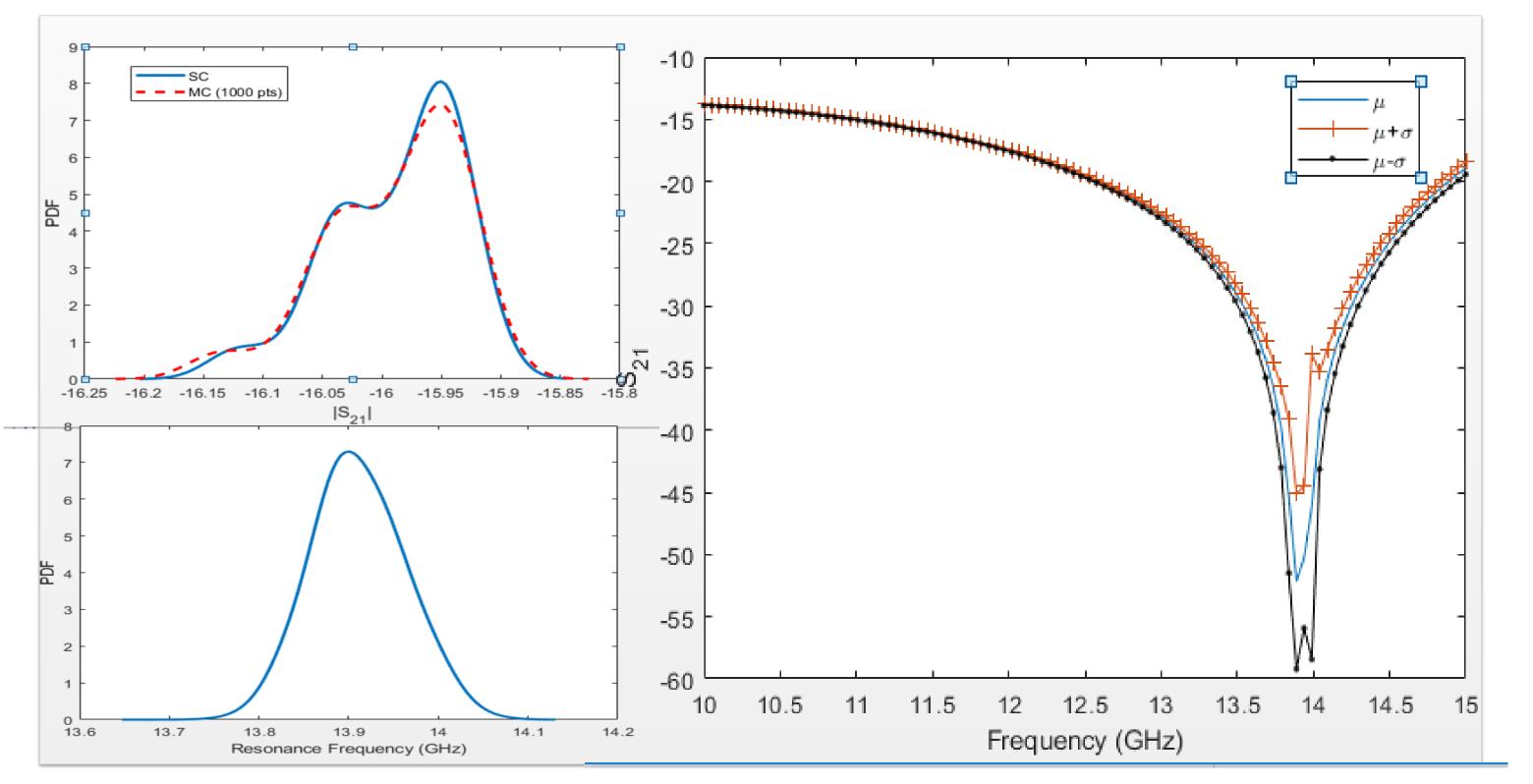


Fig 5: Gaussian Variation in geometry: a) |S21| probability distribution (pdf) at 10.5 GHz. (b) Frequency sweep standard deviation (b) Resonance frequency pdf.

CONCLUSIONS: COMSOL Multiphysics[®] with LiveLinkTM for MATLAB[®] is used to perform stochastic analysis on electromagnetic model.

Distribution

Figure 2. Flow of stochastic analysis

SIMULATION: Deterministic modeling is done using COMSOL Multiphysics[®]. The solution setup is configured and the '.mph' model is saved in a file. This can be accessed using LiveLink[™] for MATLAB[®].

- Non-intrusive analysis can be done using the COMSOL[®] model as base solver and the intermediate.
- The post processing is handled using MATLAB[®].
- Sensitivity analysis is done over a broadband to obtain the distribution and sensitivity of transmission parameters.

REFERENCES:

- 1. B. Sudret, A. D. Kiureghian, B. Sudret, and A. D. Kiureghian, "Stochastic finite element methods and reliability: A state-of-the-art report," Tech.
- 2. Rep., 2000.D. Xiu, "Fast numerical methods for stochastic computations: A review," 2009.
- 3. D Poljak, S. Sesnic, M. Cvetkovic, A. Susnjara, H. Dodig, S. Lallechere, K. Drissi "Stochastic Collocation Applications in Computational Electromagnetics," Mathematical Problems in Engineering, 2018

Excerpt from the Proceedings of the 2019 COMSOL Conference in Bangalore