

Geometry Optimization of Enzymatic Electrochemical Glucose Sensor

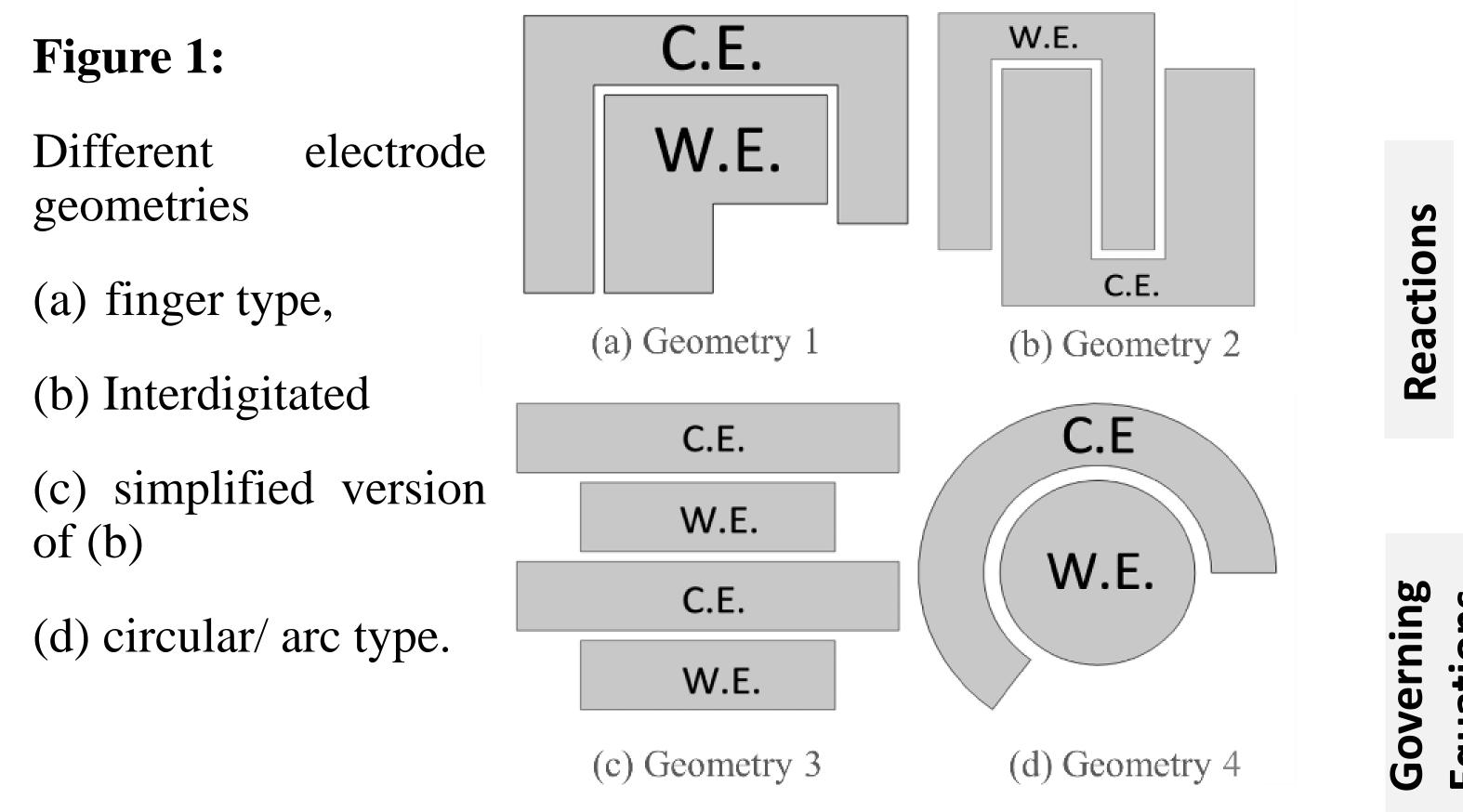
Electrode geometry plays an important role in enhancing the signal of electrochemical sensors. In this work, three different electrode geometries are compared for a case of enzymatic glucose sensor.

Nachiket Gokhale, Kartik Jain, Siddhartha Panda **Department of Chemical Engineering**, Indian Institute of Technology, Kanpur

Abstract

It is essential to develop devices with higher sensitivity to sensing resolution. Geometrical better achieve arrangement of the electrodes, directly affects the electric field distribution and, thus, the signal. In this study, COMSOL was used to optimise the electrode geometry of an electrochemical glucose sensor, and then validated it by

performing experiments on the optimised electrodes. Two aspects of electrode geometry are investigated: the spacing between the working and counter electrodes and the various electrode shapes. finger type, interdigitated, and circular/arc electrode geometries chosen for this study.



Methodology

 $Glucose + GOx_{(ox)} \rightarrow Gluconic Acid + GOx_{(red)}$ (1) $GOx_{(red)} + 2Fe(III) \rightarrow GOx_{(ox)} + 2Fe(II) + 2H^+$ (2)

 $Glucose + 2Fe(III) \rightarrow Gluconic Acid + 2Fe(II) + 2H^{+}(3)$ $2Fe(II) \rightarrow 2Fe(III) + 2e^{-}(4)$

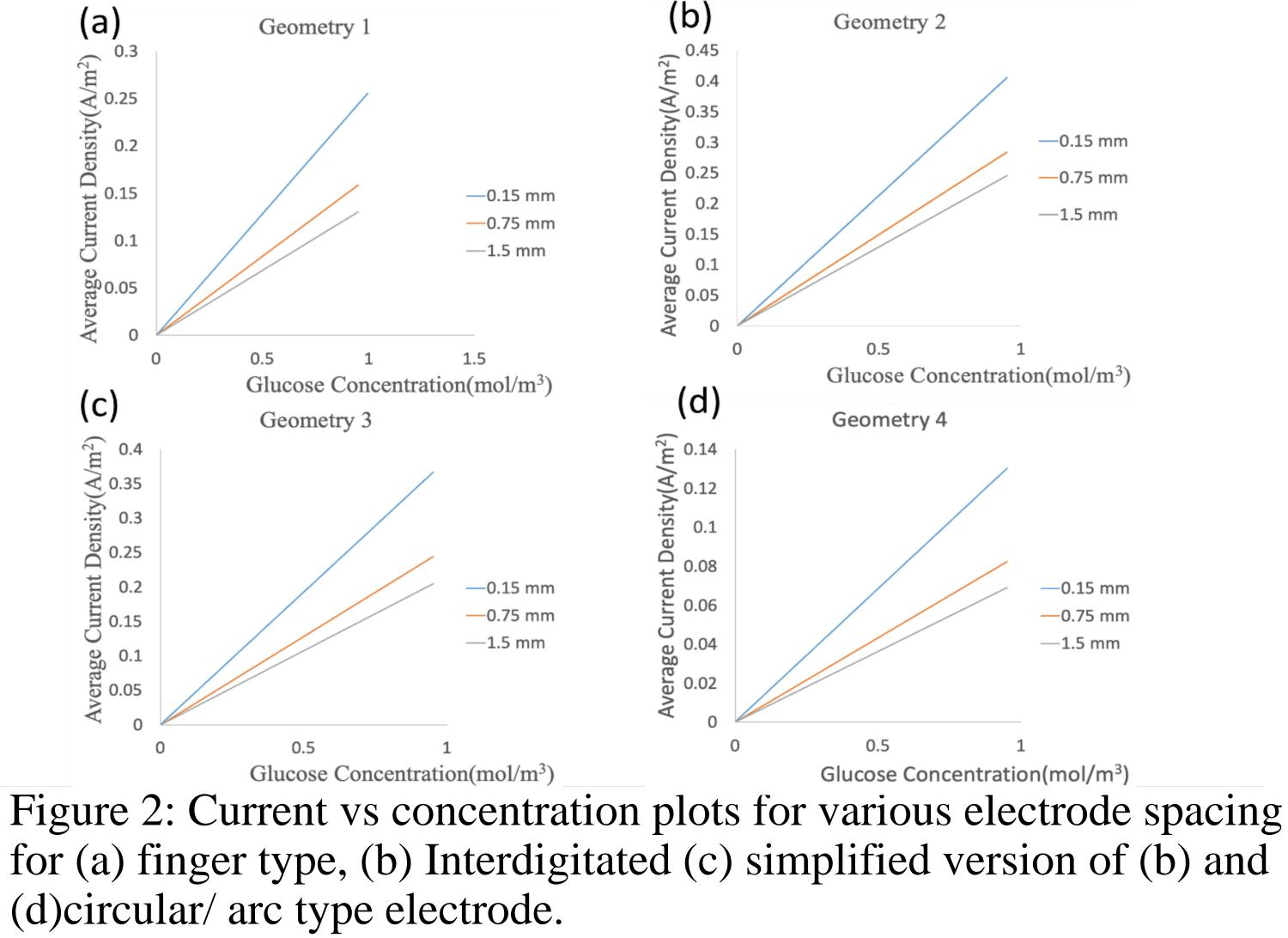
Michaelis-Menten model:
$$V = \frac{V_{max}[Glucose]}{(K_m + [Glucose])}$$

(Fick's I and II laws) $J(x) = -D \frac{\partial C(x)}{\partial x} \quad \frac{\delta C}{\delta t} = -D \frac{\partial^2 C(x)}{\partial x^2}$

Results

The electrochemical response (average current density) decreased with increasing electrode spacing, an optimised spacing of 0.15mm was chosen while keeping the limitations of the printing processes.

The geometries with the greatest overlap of perimeter between working and counter electrodes had the best electrochemical




response.

Hence, geometry 2 with the greatest perimetric proximity provided the best sensor response.

REFERENCES

- 1. Purva Duhan, Deepak Kumar, Mukta Sharma, Deenan Santhiya, Vinod Singh, 'Monitoring and sensing of glucose molecule by micropillar coated electrochemical biosensor via CuO/[Fe(CN)6]3- and its applications', Materials Today: Proceedings, 2023, ISSN 2214-7853
- 2. Amir Kaffash, Khosrow Rostami, Hamid R. Zare, Modeling of an electrochemical nanobiosensor in COMSOL Multiphysics to determine phenol in

the presence of horseradish peroxidase enzyme, Enzyme and Microbial Technology, Volume 121, 2019, Pages 23-28





National Centre for Flexible Electronics